

INDEX


























A plethora of system dividers for the modern space, we at Parti glass, design and fabricate our products to fit in your space. We fabricate, supply and install partition systems to complement residential, commercial and corporate spaces. Parti glass Partitions are simple and hassle-free. The flexible configuration effortlessly moves the elegant frame combining structural design with conceptualization.

Structurally, partition walls offer customizable shapes and sizes, ultimate flexibility and easy maintenance. Offered in a variety of textures and materials in addition to fit every space without creative ideas being compromised.

With years of experience to provide solutions for offices, hospitals, banks and many more apart from commercial and corporate spaces, our team transform simple dimensions to design concept rooms. Working with architects and design engineers, have only added new profiles, offering exceptional services, innovative designed partition systems and unsurpassed quality.

At Parti glass, we provide not just customized solutions but also stylish, modern and functional interiors.







Pro 75 modular aluminum single glaze partition system offers the best rigidity and strength due to heavy profile. It is also aesthetically pleasing due to the glass to profile ratio.

•Standard track 75 x 32 mm.

•This partition suite can be used with any stud thickness.

• Slim Design.


• Suitable for glass thickness 6 to 10mm.

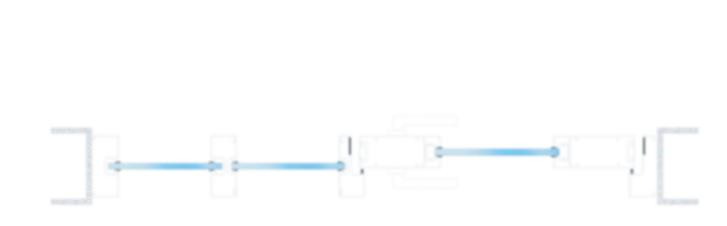
• Horizontal tranzomes & vertical mullion system possible.

• Single door frame Sizes to allow 35 to 45mm doors. * Single glaze system.

• Partition height up to 3,000mm.

• Sound insulation capacity upto 28 -36db (Standard conditions).





Door Configuration



Hinghed Glass Door



Patch Fitting Glass Door



Wooden Door 32 - 45mm Thick






Hinghed Glass Door



Stile Door 77mm x 43mm



Wooden Door 32 - 45mm Thick



PARTI GLASS

